



SERVING THE FOOD INDUSTRY SINCE 1951

ALL STAINLESS STEEL TABLES WITH SINKS







۸.	ıth	oriza	~4 F	100	lor
41	11111	O(1/2)	- (1	ıea	101

30" x 60" x 34" ALL STAINLESS STEEL TABLE WITH LEFT SINK





- 18 Gauge. 430 Stainless steel top shelf with 6" backsplash
- 18 Gauge. 304 Stainless steel sink: 16" x 20" x 10" welded
- 18 Gauge. 430 Stainless steel undershelf and hat channel
- Stainless steel leg and socket; stainless steel bullet feet

TECHNICAL SPECIFICATIONS

ITEM
LOAD CAPACITY
UNDERSHELF CAPACITY
OVER-ALL DIMENSIONS
(DWH)
SINK DIMENSIONS
NET WEIGHT

43231 1177 lbs. 484 lbs. 30" x 60" x 34" (40" H with backsplash) 16" x 20" x 10" 67.3 lbs.

- 60 [1524.00] - 10 1/2 [266.70] + 4 [101.60] - Ø1 [Ø25.40] 23 112 [Ø88.90] [508.00] 30 [762.00] 4 [101.60 20 4 1/2 [114.30] 1 [25.40] -- |--6 [152.40] 2 1/2 [63.50] -2 1/2 [63.50] -2 [50.80] 16 [406.40] 34 [863.60] 20 [508.00] 1/4 [6.35] 1 [25.40] 2 [50.80]

TECHNICAL DRAWINGS WITH DETAILED DIMENSIONS

OMCAN INC.

Telephone: 1-800-465-0234 Fax: (905) 607-0234 Email: sales@omcan.com Website: www.omcan.com



55 [1397.00]



Follow us to keep up to date with the latest news and offers

25 [635.00]









30" x 60" x 34" ALL STAINLESS STEEL TABLE WITH RIGHT SINK





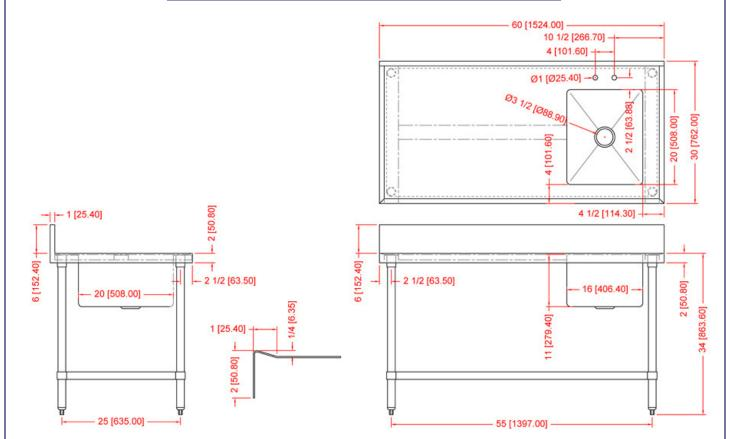
- 18 Gauge. 430 Stainless steel top shelf with 6" backsplash
- 18 Gauge. 304 Stainless steel sink: 16" x 20" x 10" welded
- 18 Gauge. 430 Stainless steel undershelf and hat channel
- Stainless steel leg and socket; stainless steel bullet feet

TECHNICAL SPECIFICATIONS

ITEM
LOAD CAPACITY
UNDERSHELF CAPACITY
OVER-ALL DIMENSIONS
(DWH)
SINK DIMENSIONS
NET WEIGHT

43238 1177 lbs. 484 lbs. 30" x 60" x 34" (40" H with backsplash) 16" x 20" x 10" 67.3 lbs.

TECHNICAL DRAWINGS WITH DETAILED DIMENSIONS



OMCAN INC.

Telephone: 1-800-465-0234 Fax: (905) 607-0234 Email: sales@omcan.com Website: www.omcan.com





Follow us to keep up to date with the latest news and offers











30" x 72" x 34" ALL STAINLESS STEEL TABLE WITH LEFT SINK



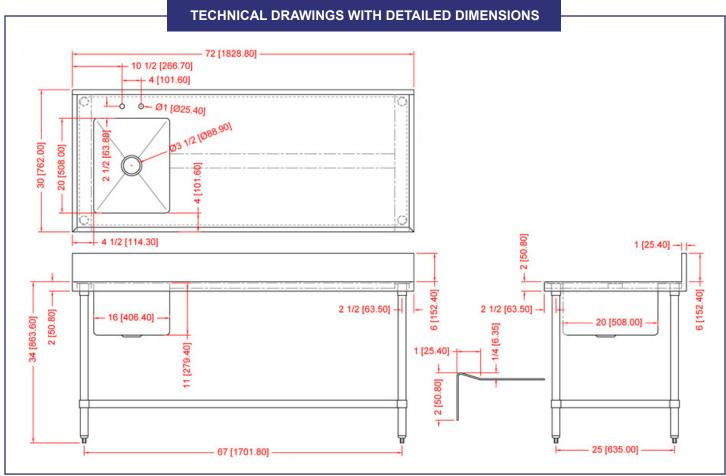


- 18 Gauge. 430 Stainless steel top shelf with 6" backsplash
- 18 Gauge. 304 Stainless steel sink: 16" x 20" x 10" welded
- 18 Gauge. 430 Stainless steel undershelf and hat channel
- Stainless steel leg and socket; stainless steel bullet feet

TECHNICAL SPECIFICATIONS

ITEM
LOAD CAPACITY
UNDERSHELF CAPACITY
OVER-ALL DIMENSIONS
(DWH)
SINK DIMENSIONS
NET WEIGHT

43239
1221 lbs.
506 lbs.
30" x 72" x 34"
(40" H with backsplash)
16" x 20" x 10"
77.7 lbs.



OMCAN INC.

Telephone: 1-800-465-0234 Fax: (905) 607-0234 Email: sales@omcan.com Website: www.omcan.com





Follow us to keep up to date with the latest news and offers









30" x 72" x 34" ALL STAINLESS STEEL TABLE WITH RIGHT SINK



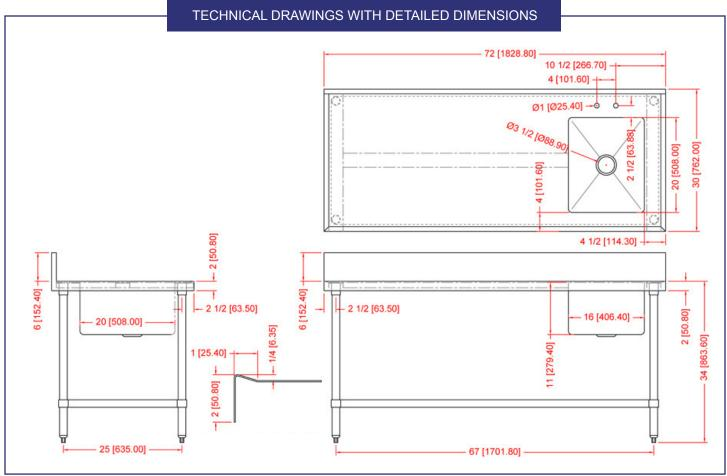


- 18 Gauge. 430 Stainless steel top shelf with 6" backsplash
- 18 Gauge. 304 Stainless steel sink: 16" x 20" x 10" welded
- 18 Gauge. 430 Stainless steel undershelf and hat channel
- Stainless steel leg and socket; stainless steel bullet feet

TECHNICAL SPECIFICATIONS

ITEM
LOAD CAPACITY
UNDERSHELF CAPACITY
OVER-ALL DIMENSIONS
(DWH)
SINK DIMENSIONS
NET WEIGHT

43240 1221 lbs. 506 lbs. 30" x 72" x 34" (40" H with backsplash) 16" x 20" x 10" 77.7 lbs.



OMCAN INC.

Telephone: 1-800-465-0234 Fax: (905) 607-0234 Email: sales@omcan.com Website: www.omcan.com





Follow us to keep up to date with the latest news and offers







