

SERVING THE FOOD INDUSTRY SINCE 1951

TABLES AND SINKS

WORKTABLES WITH BACKSPLASH AND SLIDING DOORS

01

Utilize your kitchen space with Omcan's Worktables with Backsplash and Sliding Doors

Made from durable 18 Gauge 430 stainless steel material, these tables are ideal for storing mixing bowls, containers, and other kitchen preparation supplies. Stainless steel leg and bullet feet ensures maximum stability. Very easy to clean.







Authorized Dealer

0 *

24" x 48" WORKTABLE WITH CABINET AND SLIDING DOOR



• 16-gauge 430 stainless steel top shelf with 6" backsplash

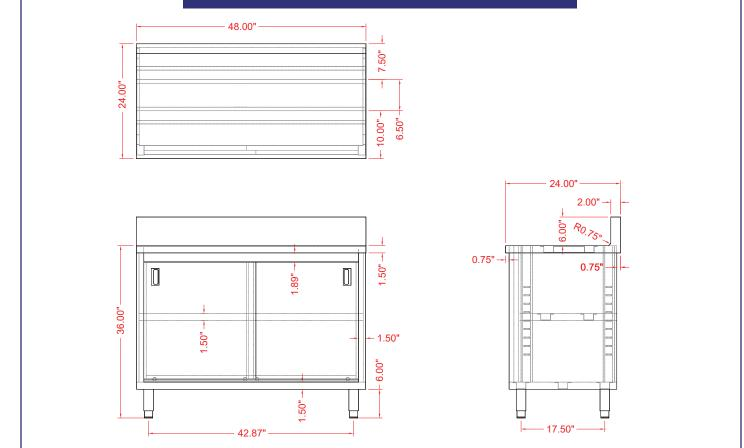
- 18-gauge 430 stainless steel hat channel, back, side, bottom and intermediate shelf
- Stainless steel leg & bullet feet
- Enclosed cabinet with sliding doors

TECHNICAL SPECIFICATIONS

ITEM	43480
OVER-ALL DIMENSIONS (DWH)	24" x 48" x 36" (42" H with backsplash)
MIDDLE SHELVES DIMENSIONS (DWH)	20" x 46.5" x 1.5"
MIDDLE SHELVES LOAD CAPACITY	220 lbs.
GROSS WEIGHT	154 lbs.
GROSS DIMENSIONS	25" x 37" x 49"

TECHNICAL DRAWINGS WITH DETAILED DIMENSIONS

Image may not be exactly as shown.



OMCAN INC.

Telephone: 1-800-465-0234 Fax: (905) 607-0234 Email: sales@omcan.com Website: www.omcan.com







0 *

24" x 60" WORKTABLE WITH CABINET AND SLIDING DOOR



• 16-gauge 430 stainless steel top shelf with 6" backsplash

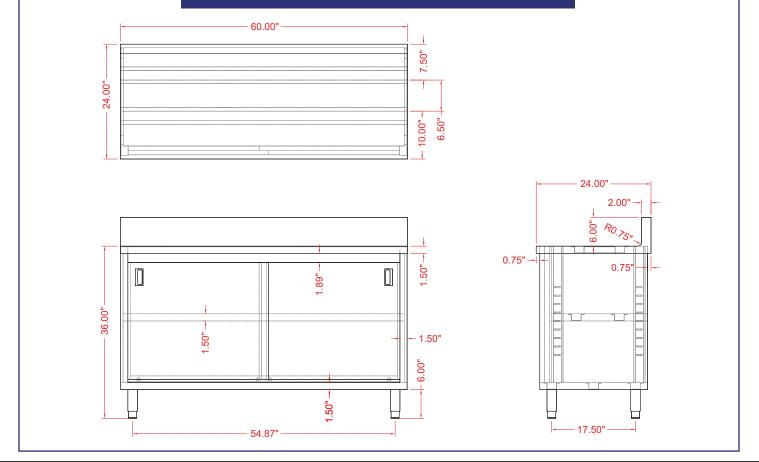
- 18-gauge 430 stainless steel hat channel, back, side, bottom and intermediate shelf
- Stainless steel leg & bullet feet
- Enclosed cabinet with sliding doors

TECHNICAL SPECIFICATIONS

ITEM	43481
OVER-ALL DIMENSIONS (DWH)	24" x 60" x 36" (42" H with backsplash)
MIDDLE SHELVES DIMENSIONS (DWH)	20" x 58.5" x 1.5"
MIDDLE SHELVES LOAD CAPACITY	250 lbs.
GROSS WEIGHT	186 lbs.
GROSS DIMENSIONS	25" x 37" x 61"

TECHNICAL DRAWINGS WITH DETAILED DIMENSIONS

Image may not be exactly as shown.



OMCAN INC.

Telephone: 1-800-465-0234 Fax: (905) 607-0234 Email: sales@omcan.com Website: www.omcan.com





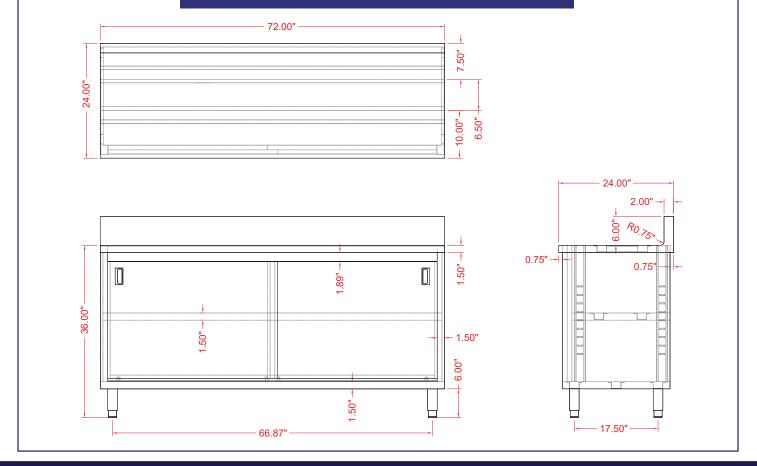


24" x 72" WORKTABLE WITH CABINET AND SLIDING DOOR





TECHNICAL DRAWINGS WITH DETAILED DIMENSIONS



OMCAN INC.

Telephone: 1-800-465-0234 Fax: (905) 607-0234 Email: sales@omcan.com Website: www.omcan.com







0 *

30" x 48" WORKTABLE WITH CABINET AND SLIDING DOOR





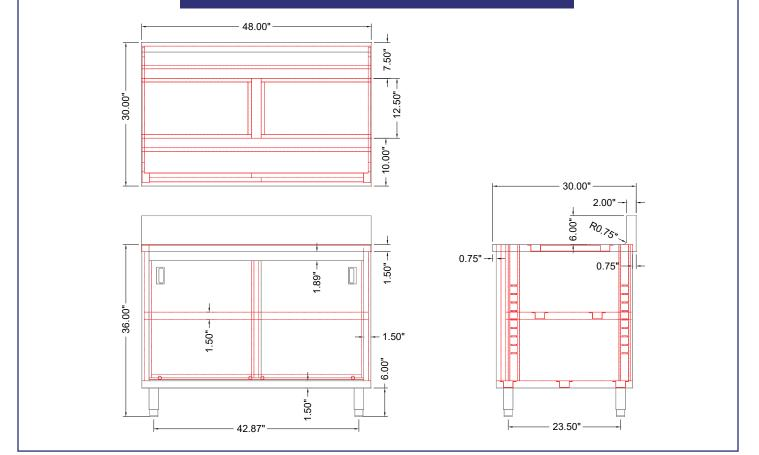
- 18-gauge 430 stainless steel hat channel, back, side, bottom and intermediate shelf
- Stainless steel leg & bullet feet
- Enclosed cabinet with sliding doors

TECHNICAL SPECIFICATIONS

ITEM	45281
OVER-ALL DIMENSIONS (DWH)	30" x 48" x 36" (42" H with backsplash)
MIDDLE SHELVES DIMENSIONS (DWH)	25.5" x 46.5" x 1.5"
MIDDLE SHELVES LOAD CAPACITY	260 lbs.
GROSS WEIGHT	182 lbs.
GROSS DIMENSIONS	48" x 30" x 36"

TECHNICAL DRAWINGS WITH DETAILED DIMENSIONS

Image may not be exactly as shown.



OMCAN INC.

Telephone: 1-800-465-0234 Fax: (905) 607-0234 Email: sales@omcan.com Website: www.omcan.com



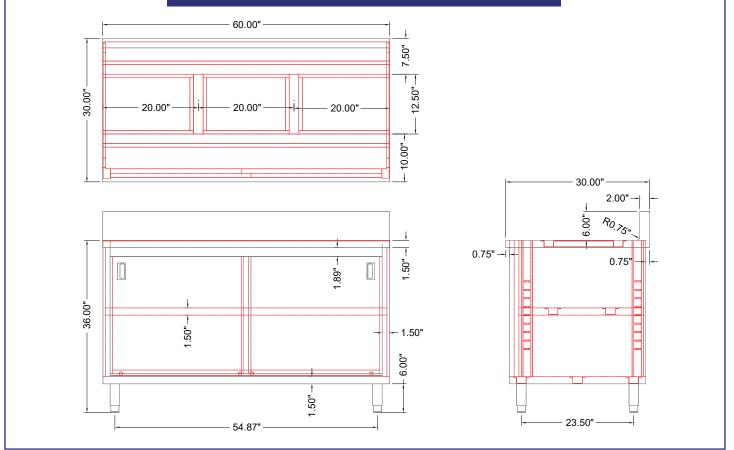




30" x 60" WORKTABLE WITH CABINET AND SLIDING DOOR







OMCAN INC.

Telephone: 1-800-465-0234 Fax: (905) 607-0234 Email: sales@omcan.com Website: www.omcan.com





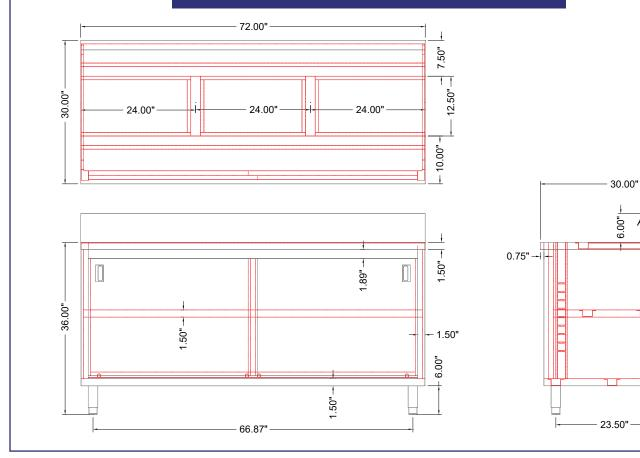


30" x 72" WORKTABLE WITH CABINET AND SLIDING DOOR





TECHNICAL DRAWINGS WITH DETAILED DIMENSIONS



OMCAN INC.

Telephone: 1-800-465-0234 Fax: (905) 607-0234 Email: sales@omcan.com Website: www.omcan.com





Follow us to keep up to date with the latest news and offers

2.00"

RO.75,

0.75'

