

3779 Champion Blvd., Winston-Salem, NC 27105 1-888-845-9800 Fax# 1-336-245-6453 http://www.Beverage-Air.com

Commercial Refrigeration Equipment General Specification

BB 27" BASE SERIES—BACK BAR REFRIGERATOR

Back bar storage cabinets come in four basic, self-contained models up to 95" wide. Overall height is 37 1/4." Depth is 27" from face of door to back of cabinet. Handles project 1 3/4." Solid doors are standard. One size self-contained, end mount model (BB78E) and two remote models (BB58R and BB78R) complete the 27" base series of back bars.

CABINET CONSTRUCTION

Standard, cabinet exterior construction includes attractive, wear resistant vinyl on steel in black finish. Stainless exterior options available. Equipped with 2" stainless steel top. Doors are self-closing and include key locks. Magnetic door gaskets provide positive door sealing. Doors are field reversible with hinge kit accessory.

Standard interior construction utilizes galvanized steel walls and ceiling. Reinforced floor and doorsills are made from heavy-duty stainless steel to provide long lasting service. Interior, incandescent, lighting is standard with manual on/off switch.

Foamed-in-place CFC and HCFC-free polyurethane insulation enhances the structural strength of the cabinet and helps increase energy efficiency.

REFRIGERATION

Refrigeration system uses R134a refrigerant, which is CFC and HCFC-free for compliance with environmental safety concerns. Remote refrigeration models include expansion valve installed.

Condensate elimination is automatic and non-electric.

ELECTRICAL

Units wired at factory and ready for connection to a 115/60/1 phase, 15 amp dedicated outlet. 8' long cord and plug set included.

Item No. _______Quantity ______

BEER EQUIPMENT SOLID DOOR BACK BAR REFRIGERATORS 27" BASE BB SERIES MODELS: BB58/58R BB68 BB78/78E/78R BB94















Available From:

Model Specified	Store#
Location	Quantity



Back Bar Refrigerators, 27" Base Models: BB58, BB58R, BB68, BB78, BB78E, BB78R, BB94

ELECTRICAL CONNECTION

Units pre-wired at factory and include 8' long cord and plug set.



MODEL	BB58	BB58R	BB68	BB78	BB78E	BB78R	BB94
EXTERNAL DIMENSIONAL DATA							
Length Overall (inches) Length Overall (mm)	59" 1499	59" 1499	69" 1753	79" 2007	92 1/2" 2350	79" 2007	95" 2413
Depth Overall (inches) Depth Overall (mm)	28 3/16" 716						
Height Overall— (inches) Height Overall—(mm)	37 1/4" 946						
Clear Door Width (inches)	21" x 29 15/16"						
Depth With Door Open 90°	50 1/2"	50 1/2"	50 1/2"	50 1/2"	50 1/2"	50 1/2"	50 1/2"
Number of doors	2	2	2	3	3	3	3
INTERNAL DIMENSIONAL DATA							
NET Capacity (cubic ft.) NET Capacity (Liters)	23.8 674	23.8 674	28.4 804	33 935	33 935	33 935	39.7 1124
Internal Length Overall (inches) Internal Length Overall (mm)	55" 1397	55" 1397	65" 1651	75" 1905	75" 1905	75" 1905	91" 2311
Internal Depth Overall (inches) Internal Depth Overall (mm)	23" 584						
Internal Height Overall (inches) Internal Height Overall (mm)	32" 813						
Number of Shelves	4	4	4	6	6	6	6
Number of Kegs (straight wall)	2	3	3	4	4	4	5
ELECTRICAL DATA							
Full Load Amperes 115/60/1	7.2	.5	7.2	7.2	7.2	.5	7.2
ENERGY CONSUMPTION (KWH)	4.37	n/a*	3.55	4.02	4.02	n/a*	4.8
REFRIGERATION DATA							
Horsepower	1/3	remote	1/3	1/3	1/3	remote	1/3
WEIGHT DATA							
Gross Weight (Crated lbs)	354	284	397	439	420	386	498
Gross Weight (Crated kg)	161	129	180	199	191	175	226











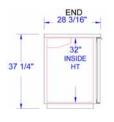




*Note: Not all markings may apply to all model variations.

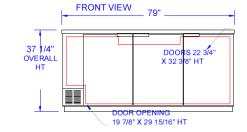
*N/A: Not available at time of printing.

PLAN VIEWS

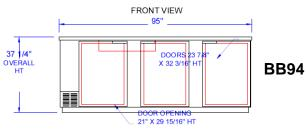








BB78



BEVERAGE-AIR® CORPORATION