

BEVERAGE-AIR

3779 Champion Blvd., Winston-Salem, NC 27105 1-888-845-9800 Fax# 1-336-245-6453 http://www.Beverage-Air.com

Commercial Refrigeration Equipment General Specification

18 Month Parts/Labor Warranty—5 Year Compressor

CABINET CONSTRUCTION

- Exterior—Stainless steel exterior front and gray painted sides standard (Additional exterior finish options available—see right).
- Interior—Aluminum interior with coved corners standard.
- Insulation—2" foamed-in-place CFC and HCFC-free polyurethane insulation.

ELECTRONIC CONTROL

• Electronic thermostat provides a digital display of cabinet temperatures. which includes status indicators and key pad for any necessary temperature adjustments.

REFRIGERATION SYSTEM

- Top mount balanced refrigeration system with evaporator positioned out of the food zone to maximize capacity.
- Automatic evaporation system for energy efficiency.
- Unique down draft airflow system ensures uniform distribution of airflow throughout the entire cabinet to ensure even product temperatures; maintains product temperatures between 36 - 38°F.
- · Factory engineered, self-contained refrigeration system uses environmentally friendly (CFC and HCFC-free) R134A refrigerant.


- · Choose from solid door or half-solid door configuration.
- · Anti-microbial door handles and door locks are standard.
- Field reversible doors and cam lift hinges standard. Positive seal self-closing door(s) with 120° stay open feature.
- Plug-in magnetic door gaskets of one piece construction, removable without tools for ease of cleaning.

SHELVING

- Three (3) heavy duty epoxy coated wire shelves per section standard. Four (4) shelf clips included per shelf (field installed).
- Shelves are adjustable in ½" increments. Four (4) interior pan slide kits available for field installation (see catalog).

MODEL FEATURES

- Incandescent interior lighting.
- 6" heavy-duty casters included, two with brakes. HRPS Spec Series standard with 6" legs.
- Cord and plug pre-wired 115/60/1 phase.
- Epoxy coated evaporator to eliminate the potential of corrosion.
- ENERGY STAR® Qualified See applicable model list at right.
- UL-EPH and CUL for open food product.
- Certified to 100°F ambient



TOP MOUNTED REACH-IN REFRIGERATORS **HORIZON SERIES SOLID & HALF-SOLID DOORS**

MODELS: HR **HRP HRS HRPS**

1 Great Design, 4 Finish Options:

- HR Standard Series: S/S front, gray painted sides, aluminum interior
- HRP Series: S/S front, S/S sides, aluminum interior
- HRS Series: S/S front, gray painted sides, s/s interior
- HRPS Spec Series: Complete S/S exterior and interior







HR1/HRP1/ HRS1/HRPS1-1S

HR1/HRP1/ HRS1/HRPS1-1HS

HR1W/HRP1W/ HRS1W/HRPS1W-1S



HR2/HRP2/



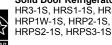
HR3/HRP3/ HRS3/HRPS3-1S



HR2/HRP2/ HRS2/HRPS2-1HS



HR3/HRP3/ HRS3/HRPS3-1HS



ENERGY STAR® Qualified Models: Solid Door Refrigerators: HR1-1S, HR1W-1S, HR2-1S, HR3-1S, HRS1-1S, HRS1W-1S, HRS2-1S, HRS3-1S, HRP1-1S, HRP1W-1S, HRP2-1S, HRP3-1S, HRPS1-1S, HRPS1W-1S,

Half-Solid Door Refrigerators: HR2-1HS, HRS2-1HS, HRP2-1HS, HRPS2-1HS













Available From:

Model Specified	Store#
Location	Quantity



BEVERAGE-AIR

Top Mount, Horizon Series Refrigerators

Models: HR, HRP, HRS, HRPS

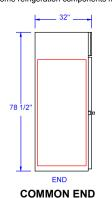
(-S) Solid Door Models, (-HS) Half-Solid Door Models

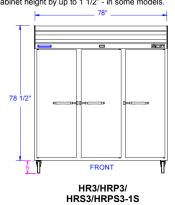
DOOR TYPE	HR STANDARD S/S Front, Gray Painted Sides, Aluminum Interior	HRP S/S Front, S/S Sides, Aluminum Interior	HRS S/S Front, Gray Painted Sides, S/S Interior	HRPS Complete Stainless Exterior and Interior	DOORS & SHELVES
SOLID (-S)	HR1-1S	HRP1-1S	HRS1-1S	HRPS1-1S	1 Door & 3 Shelves
	HR1W-1S	HRP1W-1S	HRS1W-1S	HRPS1W-1S	1 Door & 3 Shelves
	HR2-1S	HRP2-1S	HRS2-1S	HRPS2-1S	2 Doors & 6 Shelves
	HR3-1S	HRP3-1S	HRS3-1S	HRPS3-1S	3 Doors & 9 Shelves
HALF-SOLID (-HS)	HR1-1HS	HRP1-1HS	HRS1-1HS	HRPS1-1HS	2 Doors & 3 Shelves
	HR2-1HS	HRP2-1HS	HRS2-1HS	HRPS2-1HS	4 Doors & 6 Shelves
	HR3-1HS	HRP3-1HS	HRS3-1HS	HRPS3-1HS	6 Doors & 9 Shelves

COMMON FEATURES

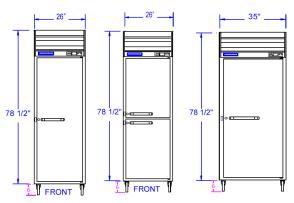
MODEL	HR1/HRP1/ HRS1/HRPS1 1 Section Solid/Half Solid	HR1W/HRP1W/ HRS1W/HRPS1W 1 Section Solid	HR2/HRP2/ HRS2/HRPS2 2 Section Solid/Half Solid	HR3/HRP3/ HRS3/HRPS3 3 Section Solid/Half Solid
EXTERNAL DIMENSIONAL DATA				
Length Overall (inches) / (mm)	26" / 660	35" / 889	52" / 1321	78" / 1981
Depth Overall (inches) / (mm) Add 1 3/4" for handle	32" / 813	32" / 813	32" / 813	32" / 813
Height Overall— (inches) / (mm)* Add 6" for legs or casters	78 1/2" / 1994	78 1/2" / 1994	78 1/2" / 1994	78 1/2" / 1994
Depth with Door Open 90 °	54"	54"	54"	54"
INTERNAL DIMENSIONAL DATA				
NET Capacity (cubic ft.) / (Liters)	24 / 680	34 / 963	49 / 1388	74 / 2096
Internal Length Overall (inches) / (mm)	22" / 559	31" / 787	48" / 1219	73 1/2" / 1867
Internal Depth Overall (inches) / (mm)	28" / 711	28" / 711	28" / 711	28" / 711
Height Overall— (inches) / (mm)	60" / 1524	60" / 1524	60" / 1524	60" / 1524
ELECTRICAL DATA				
Full Load Amperes 115/60/1	5.8	5.8	8.4	10.0
REFRIGERATION DATA				
Horsepower	1/3	1/3	1/3	1/2
WEIGHT DATA				
Gross Weight (Crated lbs)	379	379	510/543	791
Gross Weight (Crated kg)	172	172	231/246	359

For total depth add 1 3/4" for handle. For total height add 3" (casters only) or 6" (casters/legs.)
*Note: Some refrigeration components may protrude beyond cabinet height by up to 1 1/2" - in some models.

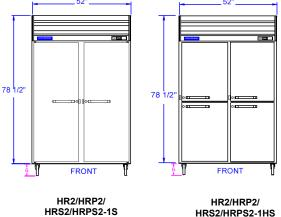




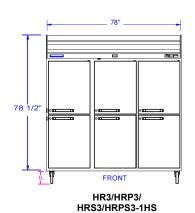
PLAN VIEWS



HR1/HRP1/ HR1/HRP1/ HR1W/HRP1W/ HRS1/HRPS1-1S HRS1/HRPS1-1HS HRS1W/HRPS1W-1S



HRS2/HRPS2-1HS



BEVERAGE-AIR® CORPORATION