



SERVING THE FOOD INDUSTRY SINCE 1951

0.27HP ICE SHAVER

Item: 43466

Model: IC-CN-0050







PARTS AND LABOR



ICE SHAVER 0.27HP ICE SHAVER



FEATURES & SPECIFICATION

- Efficient Ice crushing speed with up to 7.5 Kg/ minute. Comes with a stainless steel hopper
- Lid safety switch Prevents the machine from operating while open
- Easy cleaning Accessible top cover
- Lock construction between top cover with the body, no tool in need for maintenance
- Adjustment knob Allows the user to change the texture of the shaved ice from fine to coarse
- Unique construction to ensure the cube won't shave out
- Drain in all directions with versatile pipe
- Drip pan To prevents spillage

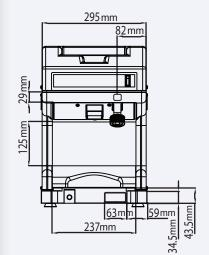
TECHNICAL SPECIFICATION	
ITEM NUMBER	43466
MODEL	IC-CN-0050
CAPACITY	70 cubes (Size 1"x1")
ICE CRUSHING SPEED	7.5kg/16.5lbs per minute
RPM	1500
POWER	200 W/ 0.27 Hp
AMPS	3.5A
ELECTRICAL	110V/60Hz/1ph
NET DIMENSIONS (WDH)	12.6" x 15.7" x 18"/ 320 x 400 x 450 mm
NET WEIGHT	15.3 Kg/ 33.7 Lbs
GROSS DIMENSIONS	14" x 18" x 20"/ 366 x 465 x 515 mm
GROSS WEIGHT	15.3 kg/ 33.7 Lbs

NEMA 5 - 15 125 VAC / 15 AMP

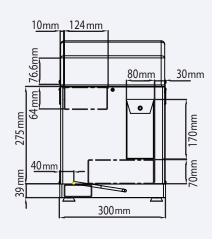
TECHNICAL DRAWING WITH DIMENSIONS

Measure unit: Millimeter

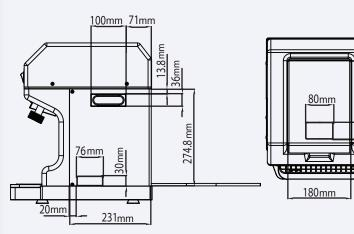
(Front View)




(Rear View)



(Side View)



ew) (Top View)















Telephone: 1-800-465-0234 Fax: (905) 607-0234 Email: sales@omcan.com Website: www.omcan.com

