

Project Name:	
Location:	
Item #:	Qty:
Model:	

BOTTOM MOUNT REACH-IN FREEZERS

MODEL:

MCF-23FDHC MCF-49FDHC





MCF-23FDHC

MCF-49FDHC



ELECTRIC

115V / 60Hz / 1Ph (230V / 50-60Hz / 1Ph is available as an option) 6' (2m) NEMA 5-15P cord set inculded



3RD PARTY APPROVALS







Certified to ANSI NSF 7

Certified to ANSI UL 471

Meets Energy Star Guidelines

MAXX COLD WARRANTY (USA / CANADA) -

Contact Maxx Cold for warranty statement at TechnicalServices@TheLegacyCompanies.com or 877.368.2797 Maxx Cold reach-in freezers are constructed from stainless steel. engineered with digital controls and polyurethane insulation for optimal temperature control and easy maintenance. Available in 1, 2 and 3 door configurations, each model features recessed handles, door locks and PE coated wire shelving with storage space for full size sheet pans.

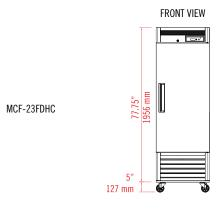
FEATURES AND CONSTRUCTION -

- Stainless steel exterior and interior
- Self-closing door(s) with easy to grip recessed handle(s)
- Field reversible door on single door model
- Automatic interior lighting
- Lock and key set for security
- Adjustable heavy-duty wire shelves (3 per section/door)
- Four (4) or six (6) 5" diameter swivel casters
- Electronic control panel with digital display
- Automatic defrost system
- Open door alert beeps if door has been open for five minutes
- Equipped with integrated condensate evaporator therefore no drain line connection is needed
- Polyurethane foam insulation provides outstanding thermal regulation and energy efficiency

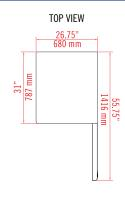
TEMPERATURE ———

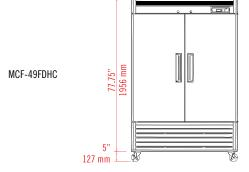
Holding temperature-10°F to 10°F (-23°C to -12°C)

- Digital control system maintains optimum temperature
- Large evaporator and condenser for quick cooling and greater efficiency

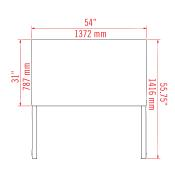


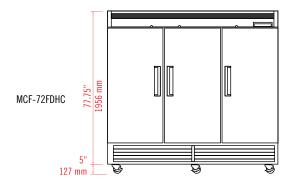


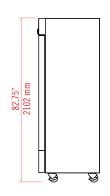


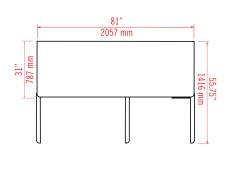












MODEL	EXTERNAL DIMENSIONS	INTERNAL DIMENSIONS	NET Capacity	HOLDING Temperature Range	AMP Draw	НР	UNIT WEIGHT	REFRIGERANT and charge size	DOORS / Shelves	ELECTRICAL
MCF-23FDHC	26.75" x 31" x 82.75" (680 x 787 x 2102 mm)	22.8" x 24.1" x 53.7" (578 x 613 x 1364 mm)	18.9 Cu Ft (535 L)	-10°F to 10°F (-23°C to -12°C)	5.6A	1/2	284 lbs (129 kg)	R-290a 2.33 oz (66 g)	1/3	115V / 60Hz / 1Ph
MCF-49FDHC	54" x 31" x 82.75" (1372 x 787 x 2102 mm)	49.8" x 24.1" x 53.7" (1264 x 613 x 1364 mm)	42.8 Cu Ft (1212 L)	-10°F to 10°F (-23°C to -12°C)	4.6A	1/2	403 lbs (183 kg)	R-290a 4.44 oz (126 g)	2/6	115V / 60Hz / 1Ph
MCF-72FDHC	81" x 31" x 82.75" (2057 x 787 x 2102 mm)	77.3" x 24.1" x 53.7" (1963 x 613 x 1364 mm)	66.7 Cu Ft (1889 L)	-10°F to 10°F (-23°C to -12°C)	9.9A	1	650 lbs (295 kg)	R-290a 5.08 oz (144 g)	3/9	115V / 60Hz / 1Ph

INSTALLATION

Shorter caster options are available to lower the overall height of the unit