

Long Beach, CA 90808 Tel. 310-900-1000 Fax. 310-900-1077 www.turboairinc.com

Project:		
Model #:		
Item #:		
Available W/H:		Qty:
Approval:		
AIA#:	SIS #:	
CSI Section 11400		

Glass Half Door Heated Cabinet

Reach-In PRO Series

___ FEATURES & BENEFITS =__

■ Digital temperature control & monitor system

- Keep food products safe by maintaining constant temperatures.
- · Alarm beeps when doors are not sealed.
- Early warning alarm program detects issues before malfunction occurs.
- · Digital display allows for easy monitoring.
- · Sensitive touch display.

Ducted fan air distribution system

Maintains temperature within the food zone

On/Off switch

ON/OFF switch is located on control panel

All stainless steel cabinet construction

The PRO series model boasts a stainless steel interior and a 22 gauge stainless steel exterior (galvanized steel top, bottom). It guarantees the utmost in cleanliness and long product life. The PRO series model adds a touch of style to the most refined setting.

Sturdy, clean stainless steel shelving

Shelves are the most important part of cleanliness as they come in direct contact with food. After a while, PVC coated wire shelves may peel, rust and lead to unsanitary conditions. Only the Turbo Air PRO series uniquely provides stainless steel shelving.

■ LED interior lighting

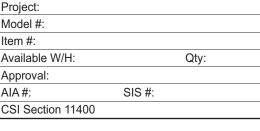
Includes a U.S. patented dimming option, exclusively from Turbo Air. This feature reduces energy consumption by 3~5%.

High-density polyurethane insulation

The entire cabinet structure and solid doors are foamed-in-place using high density, CFC free polyurethane insulation.

- Half length glass doors with locks
- Self-closing doors with stay open feature at 120 degrees
- Heated cabinet holds 140°F ~ 180°F for the best in food preservation
- Lifetime guaranteed heavy duty hinges and handles

• PRO-26-2H-G: Right hinged, 115V • PRO-26-2H-G-L: Left hinged, 115V • PRO-26-2H2-G: Right hinged, 208V • PRO-26-2H2-G-L: Left hinged, 208V



Model: PRO-26-2H-G(-L)

PRO-26-2H2-G(-L)













Model	Swing Door	CU./FT.	#of Shelves	Wattage (W)	AMPS	Crated Weight (lbs.)	L x D*x H †
PRO-26-2H-G(-L) PRO-26-2H2-G(-L)	2	25.4	3	1550	13.5 7.5	320	283/4 x 337/8 x 78

(unit: inch)

Model : PRO-26-2H-G(-L) PRO-26-2H2-G(-L)

ELECTRICAL DATA	PRO-26-2H-G(-L)	PRO-26-2H2-G(-L)				
Voltage	115/60/1	208/115/60/1				
Plug Type	NEMA 5-15P	NEMA L14-20P				
Full Load Amperes	13.5	7.5				
Wattage (W)	1550	1550				
Feed Wires with Ground	3	4				
Cord Length (ft.)	8	8				
DIMENSIONAL DATA						
# of Doors	2	2				
# of Racks Accepted	1	1				
Net Capacity (cu. ft.)	25.4	25.4				
Ext. Length Overall (in.)	283/4 (730mm)	283/4 (730mm)				
Ext. Depth Overall (in.)*	337/8 (860mm)	337/8 (860mm)				
Ext. Height Overall (in.)†	78 (1982mm)	78 (1982mm)				
Int. Length Overall (in.)	22 (559mm)	22 (559mm)				
Int. Depth Overall (in.)	275/8 (702mm)	275/8 (702mm)				
Int. Height Overall (in.)	583/4 (1493mm)	583/4 (1493mm)				
# of Shelves	3	3				
Shelf Size (L x D) (in.)	231/2 x 263/8	231/2 x 263/8				
Net Weight (lbs.)	275	275				
Gross Weight (lbs.)	320	320				

Design and specifications subject to change without notice.

Actual shipping weight may differ due to extra packing materials for product protection.

- * Depth does not include 1-1/4" for door handles.
- † Height does not include 5" for caster height.

■ WARRANTY: 3 Year Parts and Labor Warranty

STANDARD FEATURES

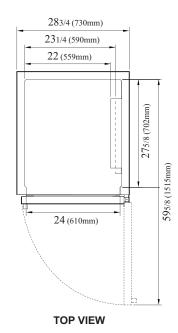
- · Door locks standard
- · Standard 4" dia. swivel casters with locks on the front set
- · Easy replaceable one piece magnetic door gaskets
- · Solid and sturdy grille design
- ** Lead time applies. Please contact your sales representative for more details to order.

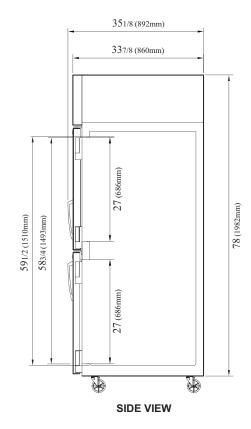
OPTIONAL ACCESSORIES

- 5" caster, 1/2" diameter & 13 TPI:
 M726500100 (non-brake), M726500200 (w/ brake)
- 4.7" leveling seismic leg (1/2", 13 TPI): 30221M0500
- 6" stainless steel leg: 30221M0600
- Additional stainless steel shelf: H26R901680
- Half door bun tray rack: TSP-2224
- (each holds up to six 18"L x 26"D sheet pans- sold separately)
- Tray slides kits: TS1-N1(#1), TS1-N4(#4), TS1-UN(Universal), TS1-N1 HALF, TS1-N4 HALF, TS1-UN HALF
- (1) Pair of #1 Tray Slides: H26R104460
- (1) Pair of Universal Tray Slides: H26R104470

Ver.20210729

PLAN VIEW





■ Turbo Air: 800-627-0032 ■ GK: 800-500-3519

■ Warranty: 800-381-7770 ■ AC: 888-900-1002









ENERGY STAR®
Qualified
(Right hinged, 115V & 208V only)









