

PROJECT NAME:	
LOCATION:	
ITEM:	QTY:
MODEL:	

## SRPO-24E

## **COUNTER TOP ELECTRIC PIZZA OVEN**

The Sierra Range SRPO-E pizza oven features a stainless steel frame (front, top, sides and control panel), and an easy to clean stainless steel interior with a porcelain coated deck and door liner.

The SRPO-E oven is designed and built with the superior performance of Meteorite<sup>™</sup> ceramic decks that achieve maximum heat while using less energy and have a much quicker recovery times between uses. These refractory ceramic decks offer superior temperature uniformity and more consistent cooking times, especially during peak business hours.

The SRPO-E pizza oven has the flexibility to suit every operation. The temperature is adjustable from 280°F (140°C) to 650°F (360°C).

ADDITIONAL OPTIONS **EXTRA HEARTH DECKS** SRPO-24E #108-HD24



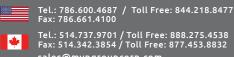
Designed for pizza, flat breads and bakery products baked directly on the hearth deck, screens, pans or baking sheets.

## STANDARD FEATURES

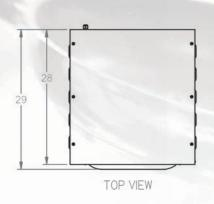
- Non-ferrous stainless steel construction including front, top, sides and control panel.
- Double wall construction with heavy insulation for efficiency & cooler exterior surfaces.
- Fully insulated with 1-½ thick industrial grade insulation
- Seach oven comes with 2 Metorite<sup>™</sup> hearth decks with a 3-¼ deck height.

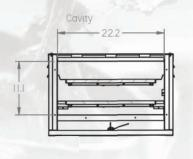
- Cook directly on the deck or with pans or screens.
- Inside oven door and floor coated with porcelain enamel.
- 15-minute timer with ring alarm and manual shut off.
- Indicator light when elements are on.
- 4-ft power code with NEMA 6-20P

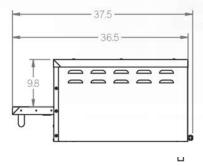


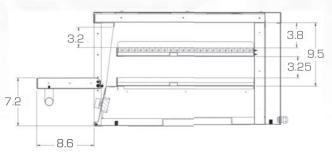




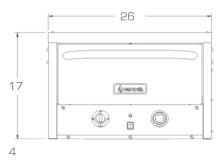








SIDE VIEW (OPEN DOOR)

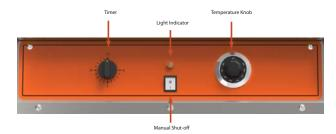




FRONT VIEW

## **SPECIFICATIONS**

MODEL NUMBER	EXTERNAL DIMENSIONS (WxDxH) 29.0" DEPTH INCLUDING THE HANDLE 36.5" DEPTH WITH OVEN DOOR OPEN	BAKING CHAMBER (WxDxH)	NUMBER OF HEATERS	VOLTAGE	WATTS	AMPS	NET WEIGHT	SHIPPING WEIGHT
SRPO-24E	26.0" x 27.9" x 21.0"	22.3" x 21" x 9.5"	2	220-240/1	3600	16.3	138 LBS	205 LBS







Warranty: 12 months parts & labor.

Plug: NEMA 6-20P

**Shipping Dimensions:** 28.75" x 34.25" x 24.25" (W x D x H) **Minimum Clearance:** 3 inches sides, 3 inches rear

**Deck Size:** 20.1" x 20.1" (W x D)

SIERRA RANGE is a registered trademark of MVP Group.

Due to continuing product development, to ensure best possible performance, the specifications are subject to change without prior notice.