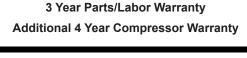


Project:	AIA#
ltem:	
Location:	SIS#
Approved:	

## CHEF BASE REFRIGERATOR

WTRCS72HC Four Drawer Chef Base Hydrocarbon Series

MODEL: WTRCS72HC





### **CABINET CONSTRUCTION**

- Stainless steel front, sides, drawers and grille (galvanized back & bottom)
- Interior liner is made of corrosion resistant aluminum
- Top has full marine edge to prevent spills from dripping over sides
- Full electronic control
- Top weight capacity 1500 lbs
- One-piece, snap-in magnetic drawer gasket
- 12-Gauge stainless steel drawer slides with Delrin® rollers rated at 275 lbs
- · Lifetime warranty on all drawers and slides
- Heavy duty, fire-proof, reinforced insulated 16 gauge top
- No heat shield required (must adhere to proper clearance per owners manual)
- Accommodates 6" deep full size food service pans (not included)
- · Self-closing drawer feature
- Compressor available on left or right, specify at time of unit order
- 3" Casters, 2 with brakes standard

#### **OPTIONS & ACCESSORIES**

- Stainless steel back
- Stainless steel interior
- Additional pan supports
- 6" Adjustable legs, 6" seismic legs
- 6" Casters
- Gasket guards
- Flat top overhang (up to 6" overhang on each side)
- Remote option\*
   (refrigerant must be specified at time of order, see note on back on page)

#### **REFRIGERATION SYSTEM**

- Uses environmentally friendly, energy efficient R290 refrigerant, and meets all regulatory requirements for CARB, SNAP, DOE & more
- Adaptive defrost
- Non-electric defrost with hot gas condensate evaporation
- Refrigerator capable of maintaining product temperature 36°F to 38°F

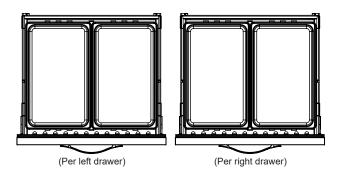




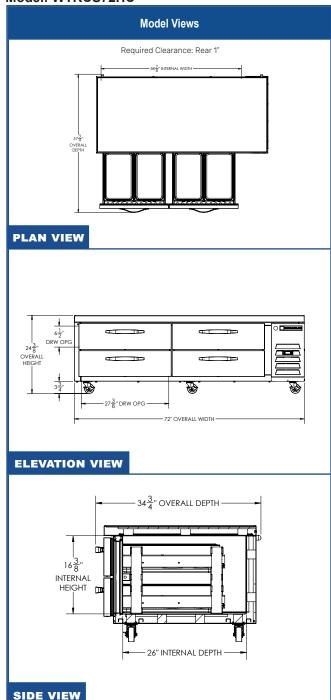


MODEL	WTRCS72HC	
EXTERNAL DIMENSIONAL DATA		
Width Overall	72"	
Depth Overall (with handle & bumper)	34 ¾"	
Height Overall (with casters)	24 ¾"	
No. of Drawers	4	
Depth with Drawers Extended	57 ¾"	
Drawer Openings	27 ¾" x 6 ½"	
INTERNAL DIMENSIONAL DATA		
NET Capacity (cubic ft.)	14.51	
Internal Width Overall (in)	58 %"	
Internal Depth Overall (in)	26"	
Internal Height Overall (in)	16 %"	
ELECTRICAL DATA		
Full Load Amperes	5.0	
REFRIGERATION DATA		
Horsepower	1/3	
Capacity (BTU/Hr)	1997	
Heat Rejection (BTU/Hr)	2995.5	
Charge (lbs/grams)	0.1984/90	
WEIGHT DATA		
Gross Weight - Crated	575 lbs	
Height - Crated	27"	
Width - Crated	78"	
Depth - Crated	38"	

\*NOTE: Remote units are field wired and come with 6" legs. Refrigerant must be specified at time of order.



# Chef Base Refrigerator Model: WTRCS72HC







**ELECTRICAL CONNECTION** 

Unit pre-wired at factory and include 8' long cord and plug set.